2025

MCAS NEW RIVER RECREATION EQUIPMENT CHECKOUT AND RENTALS

CATALOG





2800 PERIMETER RD MCAS NEW RIVER



Table of Contents				
<u>ITEMS</u>	<u>PAGE</u>			
MOTORBOATS	3			
WATER CRAFTS	4			
GAMES	5&6			
PARTY SUPPLIES	7			
SPORTS	8			
COOKERS	9			
LAWN & EQUIPMENT	10&11			
TRAILERS	12& 13			
INFLATABLES	14-25 ₂			

MOTOR BOATS

	HALF DAY	DAILY	3 DAYS
JON BOAT	\$45	\$80	\$204
14' SKIFF	\$45	\$80	\$175
16' FISHING SKIFF	\$85	\$150	\$360
PONTOON BOAT (18', 20' OR 22')	\$180	\$250	N/A
And the second s			

WATERCRAFTS

	2 HOURS	HALF DAY	DAILY	3 DAYS
KAYAK	\$12	\$22	\$40	\$105
DOUBLE KAYAK	\$15	\$28	\$52	\$115
PEDAL/ FISHING KAYAK	N/A	\$28	\$52	\$115
SUP BOARD	\$14	\$25	\$40	\$105
CANOE	\$15	\$28	\$52	\$115
				4





DUNK TANK

\$100 DAILY \$130 WEEKEND

TUG OF WAR \$5 DAILY \$6.50 WEEKEND







CORNHOLE

\$10 DAILY \$13 WEEKEND



\$15 DAILY \$19.50 WEEKEND








POTATO SACK RACE

6 SACKS









CANOPY TENT

10X10 \$40D/\$52WKD 15X15 \$50D/\$78WKD 20X20 \$90D/\$117WKD 20X30 \$120D/\$156WKD



SPORTS



BADMINTON SET \$5 D/ \$6.50W 4V4 BIRDS AND NET



SOFTBALL SET \$15 D/ \$19.50W 12 GLOVES, SOFTBALLS, BATS, BASES



VOLLEYBALL SET \$5 D/ \$6.50W



FLAG FOOTBALL SET \$5 D/ \$6.50W 11V 11 SET WITH BALL



HORSESHOE SET \$2 D/ \$2.60 W



DODGEBALL SET \$5 D/ \$6.50W



GAS

INCLUDES PROPANE

\$70 DAILY \$91 WEEKEND



PIG COOKER



TRAILER GRILL

ALL GRILLS REQUIRE A TOW HITCH

LAWN & EQUIPMENT

\$45 DAILY \$58 WEEKEND



LOGSPLITTER TOWABLE 17/8"ball



ROTOTILLER

GENERATOR



3000W \$35D/\$47 W

LAWN & EQUIPMENT







VEHICLE HAULERS







8.5x16 COMPACT TO MID

\$65D/\$85.50W

UTILITY



\$105D/\$136.50W

8.5x18

MID-RANGE TO FULL

COMPACT ONLY FRONT WHEEL DRIVE \$35D/\$45.5W

CAR KADDY

DUMP



6X10 DOUBLE AXLE \$115D/\$149.50W

TOW VEHICLE INSPECTION REQUIRED PRIOR TO RENTAL RESERVATION 12

MINIMUM TOWING REQUIREMENTS

All trailer rentals are required to have a vehicle inspection conducted by REIS at the REIS facility before any reservations are finalized, regardless of prior rental history, to ensure vehicle is adequate and able to pull the trailer. Listed below are the minimum requirements of the vehicle. Other aspects of the vehicle, such as tire pressure and wear, turn signals and lights, and wiring harness, will be inspected before the trailer is released. Please Note: These are general specifications, for more detailed specifications on individual items, please see the REIS office for additional documents. Customers should be sure to note any/all damages to trailer at time of check-out to avoid fees upon return. Towing combination between MCCS trailers and individual vehicles will be evaluated at time of reservation to ensure safe combination.

TRAILERS	HEIGHT OF BALL	SIZE OF BALL	ELECTRICAL RE- QUIREMENT	ENG. SIZE	MAX. LOAD WEIGHT
VEHICLE HAULERS					
8.5 x 16 8.5 x 18 8.5	20"-23"	5/16	7-ROUND	6 CYL	5500 LBS
x 20 CAR KADDY	20"-23"	II	7-ROUND	6 CYL	4850 LBS
SINGLE	20"-23"	5/16	7-ROUND	6 CYL	5400 LBS
MOTORCYCLE	18"-20"	ź "	4-PRONG	6 CYL	2900 LBS
TRIPLE	18"-20"	2416	4-PRONG	6 CYL	1660 LBS
MOTORCYCLE	18"-20"	2"	4-PRONG	6 CYL	1660 LBS
UTILITY TRAILERS					
5 x 8 SINGLE AXLE	17"-20"	2″	4-PRONG	6 CYL	2000 LBS
6 x 10 SINGLE AXLE	17-22″	2″	4-PRONG	6 CYL	2100 LBS
6 x 12 SINGLE AXLE	17-22″	2″	4-PRONG	6 CYL	2400 LBS
6 x 16 DOUBLE AXLE	17-22″	5/16″	7-ROUND	6 CYL	4000 LBS
ENCLOSED TRAILERS					
5 x 8 SINGLE AXLE	17"-20"	2″	7-ROUND	6 CYL	1920 LBS
6 x 12 SINGLE AXLE	16"-21"	2" OR 2 5/16"	BOTH	6 CYL	1500 LBS
7 x 1 DOUBLE AXLE	16"-21"	5/16"	7-ROUND	6 CYL	4000 LBS
DUMP TRAILERS					
5 x 8 SINGLE AXLE	7"-22"	2″	7-ROUND	6 CYL	1540 LBS
5 x 10 single axle	7''-22''	2″	7-ROUND	6 CYL	2000 LBS
6 x 10 single axle	7"-22"	2″	7-ROUND	6 CYL	2400 LBS
6 x 10 double axle	20"-23"	5/16	7-ROUND	TON	5500 LBS
7 x 1 double axle	22"-25"	II	7-ROUND	TON	8400 LBS
7 x 1 DOUBLE AXLE	22"-25"	5/16	7-ROUND	1 TON	9900 LBS
TOWABLES		5/16			
GRILLS	15"-25"	^{7/8} " ["] OR 2"	NON	-	
HIGH STRIKER	15"-25"	2″	E	-	-
DUNK TANK	15"-25"	2″	NON		13
LOG SPLITTER	15"-25"	2″	E	-	-
			NON		

LENGTH 15' WIDTH 14' HEIGHT 17' WEIGHT 280LBS ຕິຕິ ALL AGES DRY ONLY 🗙 ¹⁴

BIRTHDAY CAKE

PRINCESS DOLLHOUSE



MOONWALKER





GIFTBOX

INFLATABLES

\$100 DAILY

\$130 WEEKEND

LENGTH 16' WIDTH 26' HEIGHT 12' WEIGHT 400LBS

7 & Under DRY ONLY

MICKEY PARK



15



MY LITTLE FARM

\$125 DAILY \$162.50 WEEKEND

INFLATABLES

PLAYCENTER



\$150 DAILY \$195 WEEKEND





Princess



Wizard

Fairytale



Crazy Dog

Castle



LENGTH 15' WIDTH 15' HEIGHT 17' WEIGHT 400LBS

ALL AGES DRY ONLY

16

SLIDES

DRY

\$150 DAILY

\$195 WEEKEND

20 DOUBLE LANE



LENGTH 25' WIDTH 13' HEIGHT 20' WEIGHT 440LBS

ALL AGES DRY ONLY

17

SLIDES WET!

\$185 DAILY \$240 WEEKEND



SPLASH ISLAND

LENGTH 18' WIDTH 18' HEIGHT 13' WEIGHT 310LBS



TAHITI ISLAND

LENGTH 12' WIDTH 17' HEIGHT 10' WEIGHT 350LBS

ALL AGES WET





SLIDES WET \$225 DAILY \$292.50 WEEKEND



LENGTH 25' WIDTH 16' HEIGHT 18' WEIGHT 500LBS

ALL AGES WET ONLY

() 19







LENGTH 32' WIDTH 10' HEIGHT 15' WEIGHT 315LBS



LENGTH 32' WIDTH 10' HEIGHT 14' WEIGHT 315LBS

ALL AGES WET/DRY

20



ALL AGES WET

LENGTH 35' WIDTH 9' HEIGHT 10' WEIGHT 245LBS

RUN & SPLASH no pool



21

LENGTH 33' WIDTH 9' HEIGHT 9' WEIGHT 200LBS



SLIP N' SLIDE

\$240 WEEKEND

\$185 DAILY

INFLATABLES



Wet & Dry



\$250 DAILY

\$325 WEEKEND

LENGTH 27' WIDTH 24' HEIGHT 22' WEIGHT 630LBS



LENGTH 28' WIDTH 24' HEIGHT 22' WEIGHT 510LBS







22





OBSTACLE SARGE

LENGTH 38' WIDTH 26' HEIGHT 17' WEIGHT 1280LBS 3 PIECES



INFLATABLES OBSTACLE COURSE WET OR DRY!

\$250 DAILY

\$325WEEKEND

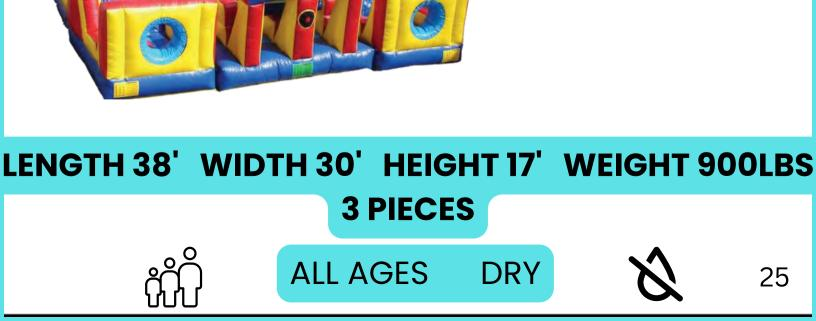
OBSTACLE COMBO (2 PIECES)



LENGTH 48' WIDTH 13' HEIGHT 15' WEIGHT 600LBS

ALL AGES WET OR DRY

24





TURBO RUSH

INFLATABLES OBSTACLE COURSE

\$185 DAILY \$242 WEEKEND

ADRENALINE RUSH

GAMES

\$100 DAILY \$130 WEEKEND

ROCKY MOUNTAIN

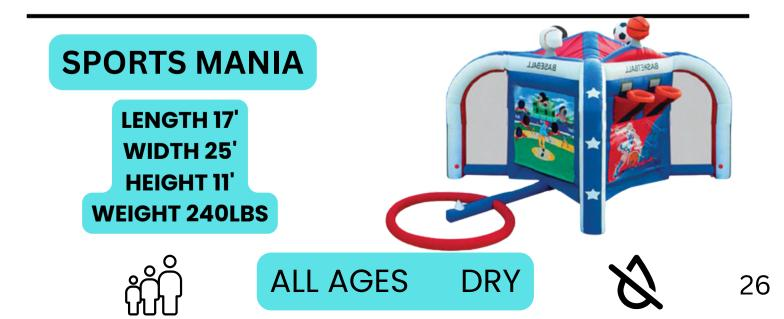
LENGTH 25' WIDTH 24' HEIGHT 28' WEIGHT 520LBS





BUNGEE RUN

LENGTH 40' WIDTH 18' HEIGHT 8' WEIGHT 850LBS





LENGTH 15' WIDTH 15' HEIGHT 20' WEIGHT 380LBS

